

# Energy Optimization through IoT

For Building Management, Utilities, Industrial Facilities






Actility

# Introduction

Shmuel Solomon



## Webinar Meeting Agenda

- Webinar Introduction Shmuel Solomon
- The Energy Management Solution Shmuel Solomon
- Adeunis Luke Carden
- Opinum Louise Baufays
- Actility Shmuel Solomon
- Use Cases Luke Carden, Louise Baufays, Shmuel Solomon
- Live Demo Shmuel Solomon / Louise Baufays
- Summary and Q&A



## Webinar Introduction

Today's speakers:



#### **Shmuel Solomon**

Your Partner For Digital Transformation -Enterprise Channel Sales Manager at Actility. Join me on LinkedIn or contact me directly at +33-6-79-27-96-48 https://www.actility.com/



### **Louise Baufays**

Inside Sales Account Executive Join me on LinkedIn or directly at +32 475 66 82 79 https://www.opinum.com/



#### Luke Carden

IoT Solution provider - Export sales manager. Join me on LinkedIn or contact me directly at +33 7 68 02 46 66 https://www.adeunis.com/en





## The Energy Management Solution

Shmuel Solomon



## What Is Your Industrial Energy Management Strategy?







## Industrial Energy Outlook and Challenges

According to the U.S. **Energy Information** Administration's, in 2012 the industrial sector consumed 54% of the world's total delivered energy. From 2012 to 2040, the global industrial sector's energy use is expected to increase annually by approximately 1.2%.

How we generate energy today and, more importantly, in the future is a key issue of our time. Critical are the solutions that are energy-efficient, renewable, and produce fewer or no greenhouse gas emissions.

Industrial companies seek ways to maintain optimal system processes and plant performance while planning and supporting all aspects of global sustainability improvements, energy management can act as the solution to counter the challenges faced.

These factors deliver benefits that can generate profits,

increase competitiveness, manage risks to the environment, reduce carbon footprints, and attain operational excellence.

Actility

opinum

7

## **Industrial Energy Efficiency Solution**

One of the main energy management strategies is efficiency. This requires the establishment of a system of collection, analysis, and reporting on the organization's energy consumption and costs.

Energy management solution plays a key role in terms of improvements in the usage of assets, efficient industry, and energy processes, to eliminate or reduce operational and energy inefficiencies and decrease total operating costs.

Our energy optimization solution is a technique and technology dedicated to energy efficiency. It is used to determine the existing energy spending of in-service equipment's through identification of patterns preventing costly operational spending & optimize energy spending.





popinun



## **Energy Intelligent Solution - A Truly Integrated Story**

 $\checkmark$  An off the shelf pre-integrated energy solution combined of three products

Sensors adeunis

• Masters the management of equipment energy and its optimization through intelligent connected sensors.



- ThingPark Enterprise.
- ThingPark Wireless.

Application **Op**opinum

 Opinum Data Hub Analytics for smart energy management.



## **Energy Intelligent Solution - Features**

Energy savings are realized through enhanced visibility. Data visibility drives appropriate energy saving actions, thereby achieving organizational objectives.

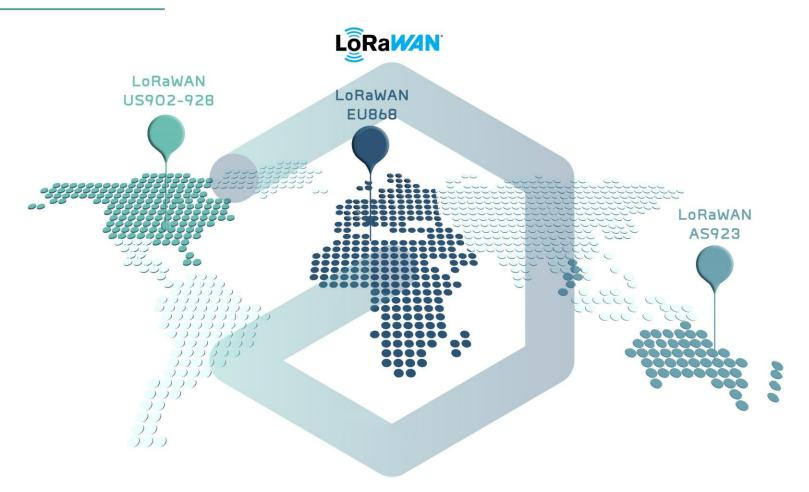


# Adeunis

Luke Carden

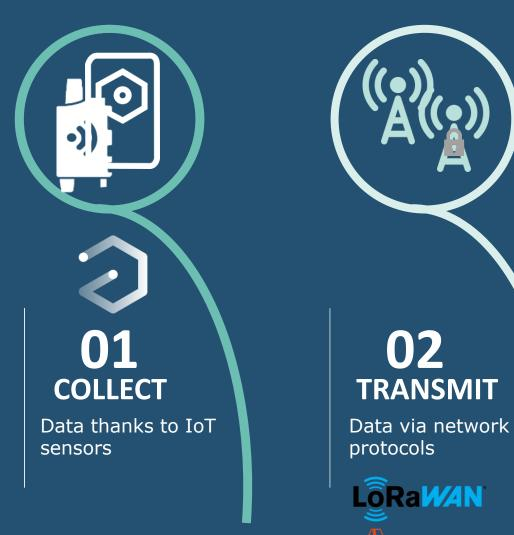


## Adeunis products in the world





## Adeunis & IoT



Actility



The data analysed



04 MANAGE Sensors over time

## To collect data

Adeunis has a wide range of IoT sensors to meet the following main use cases:



**Consumption** Monitor energy consumption



**Temperature / Humidity** Record temperature and/or humidity levels



IAQ

Monitor and analysing Indoor Air Quality



Ventilation

Monitor the proper functioning of a ventilation system



#### Luminosity / presence

Analyse the luminosity of a room and control human presence



#### Functioning

Check the correct functioning of a system or equipment



## **Pulse Meter**

#### Device – LoRaWAN Class A

#### **Examples of connected meters**

- Water Itron Flodis / Wehrle / Diehl
- Gas Elster BK
- Electricity Socomec
- Thermal Itron CF



## Actility

popinum

## Pulse Meter

#### **Device Description**

#### **Device Features**

- Transforms any meter into smart wireless meter Any industrial equipment with an impulse output.
- Supports two connectable meters.

#### **Major Use Cases**

- Building Energy Management System.
  Increase performance, optimize energy consumption.
- Machines and Industrial Equipment.
- Streaming mode water leak detection.
- **Typical Applications**
- Energy consumption monitoring and control.
- Water, gas, electricity and thermal metering.

#### **Advantages**

- Interoperability Pre-integrated with Actility IoT-Flow for simple decoding and encoding services.
- Simple installation process locally and remotely configurable.
- Tamper detection.

**adeunis** WIRELESS PRODUCTS & SOLUTIONST ©Actility - Confidential

### **Reference Use Case**

- Grenoble CHU : Report water meter readings from external points of the Grenoble University Hospital.
- Ibis Hotels : Adeunis PULSE and PULSE ATEX sensors measures electricity and gas meters consumption.
- Hervé Thermique : Optimize energy consumption, improve the well-being of occupants and ensure the proper functioning of equipment.

## **Modbus Interface**

## Device – LoRaWAN Class A/C

#### **Examples of connected equipment**

- Electrical automates
- Pumps
- Valves
- Control Machines



## Actility



## Modbus Interface

#### **Device Description**

#### **Device Features**

- Provides wired to wireless equipment connection.
- Support any equipment and machines through a Modbus slave.
- Supervision of up to 20 slaves.

#### **Major Use Cases**

- Increase performance, optimize energy consumption.
- Machines and Industrial Equipment.
- HVAC control and monitoring.
- Legacy industrial equipment.
- **Typical Applications**
- Water, gas, electricity and thermal metering.

#### Advantages

- Locally and remotely configurable.
- Interoperability Pre-integrated with Actility IoT-Flow for simple decoding and encoding.

#### adeunis WIRELESS PRODUCTS & SOLUTIONS: ©Actility - Confidential

## **Reference Use Case**

- An industrial factory connected all its installed PLCs (Programmable logic controller) to upload entire energy data reported from various machines.
- In a Smart Building management project, the operator, monitors the energy consumption and temperature of its DHW (Domestic Hot Water) circuit by connecting their thermal energy meters through a modbus interface.
- A large manufacturer of industrial speed variator collects and analyzes different machines operational data such as energy and maintenance alerts through the modbus interface.

## Installation Examples

Pulse Meter – Connected to an Itron Water Meter Modbus Interface – Connected to a monitoring device



Actility

Copyright ©Actility - Confidential

17

# Actility

## Shmuel Solomon



## Actility

## **In Short**

- Actility is a world leader in LPWAN industrial-grade connectivity solutions for the IoT.
- Also provides revolutionary ultra-low TCO geolocation technologies through its subsidiary Abeeway.
- Headquarters Paris, France / Worldwide regional offices.
- Founded **2010.**
- Employees 130. 60% R&D and Product Managers.
- Founder, CTO & CEO Olivier Hersent.
- Actility is ISO 9001 certified.

## Mission

✓ Actility believes in a more efficient and sustainable world through **ubiquitous digital-twin technology.** We want to spark this transition and become the **leading global mediation** platform between cloud apps & physical world by 2023.

Actility's ambition is to **put IoT at the service** of cities, citizens, industries, and communities, enabling them **to form a connected ecosystem**.





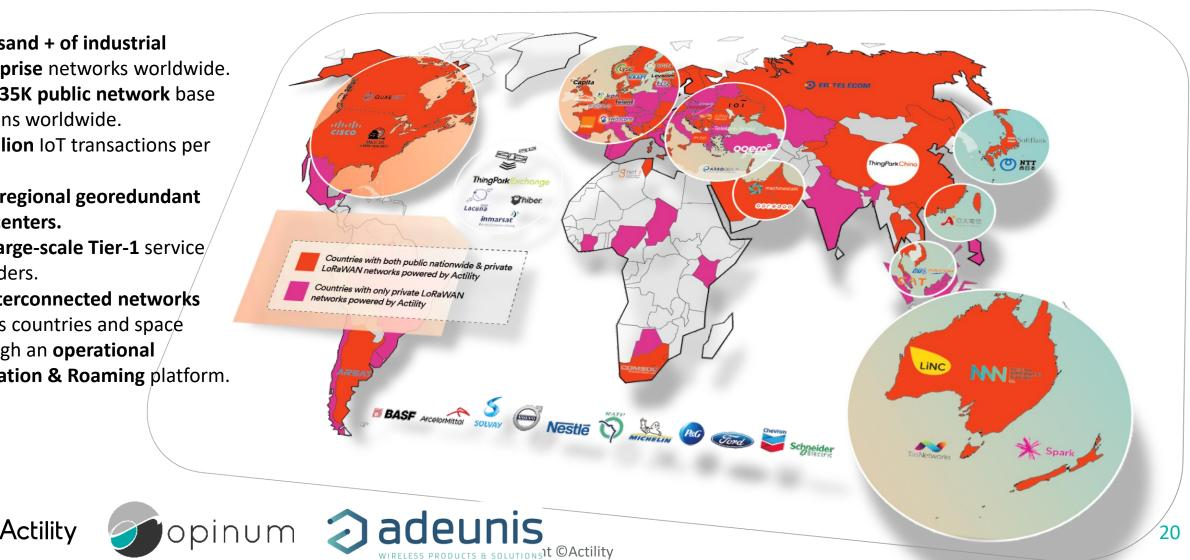


Copyright ©Actility

## Actility Global Footprint

## We deploy IoT networks across campuses, regions and whole countries, everywhere.

- Thousand + of industrial enterprise networks worldwide.
- ✓ Over **35K public network** base stations worldwide.
- ✓ **20 billion** IoT transactions per year.
- ✓ 24/7 regional georedundant datacenters.
- 50+ large-scale Tier-1 service providers.
- ✓ 20 interconnected networks across countries and space through an **operational** Activation & Roaming platform.



## ThingPark Product Suite

# We accelerate the creation of IoT solutions, bringing a profound digital transformation of industries and society <u>Connectivity</u>

ThingPark™ is our multiradio IoT connectivity platform allowing to deploy LPWAN worldwide, integrating LoRaWAN<sup>®</sup>, but also low-power cellular (LTE-M, NB-IoT).

✓ ThingPark<sup>™</sup> Suite is a comprehensive portfolio of products and value-added services.

## Tools to plan, deploy, operate and monetize IoT networks:

#### ThingParkWireless

LPWAN core network platform for Service Providers (public & managed private networks) with single interface for LoRaWAN<sup>®</sup>, LTE-M & NB-IoT.

## ThingParkEnterprise

LoRaWAN<sup>®</sup> network management for on-premises or hosted private enterprise networks.

## ThingParkExchange

Peering hub enabling global device activation and connectivity, interconnecting public & private networks.

## Added value IoT Services

Dataflow management and data enrichment tools:

## ThingParkX

Transforming, storing and exposing data to apps and cloud platforms.

### **ThingParkLocation**

Multi-technology location service using Abeeway Tracking Devices.

## Scalability \_

Device life cycle management tools for large-scale deployment:

### ThingPark Activation

Secure large-scale device activation service for LoRaWAN networks.

## ThingPark FUOTA

Reliable firmware update over-the-air update platform for LoRaWAN devices.

## Ecosystem Engagement.

Tools for device development & market deployment:

## ThingParkDeveloper

self-service portal & developer network.

## ThingPark Market

Marketplace for IoT devices, Applications and end-to-end IoT Solutions.



opinum

## LoRaWAN – A Leading Choice For Energy Optimization Solution

Why LoRaWAN is the best wireless tech? because it is easy to deploy (long range indoor), provide a reliable connection (macro diversity) and network investment can be amortized over various verticals.

#### Coverage

- ✓ 5-15 km range
- ✓ Deep indoor
- ✓ Star network
- Bidirectional communication





------

### Cost

opinum

- **Low deployment costs**
- License-free spectrum (ISM band)
- Minimal infrastructure
- Low power consumption

adeunis

DUCTS & SOLUTIONSIT CACtility

✓ 10+ years battery life

#### Eco-System

- Availability of endproducts to ensure ROI of network deployment
- Strong ecosystem to ensure quality and longevity of the solution
- ✓ Actility is at the hearth of the LoRa Alliance



## Security

- Secured communication protocol
- Two layers of security: one for the network and one for the application
- AES encryption is used with key exchanges

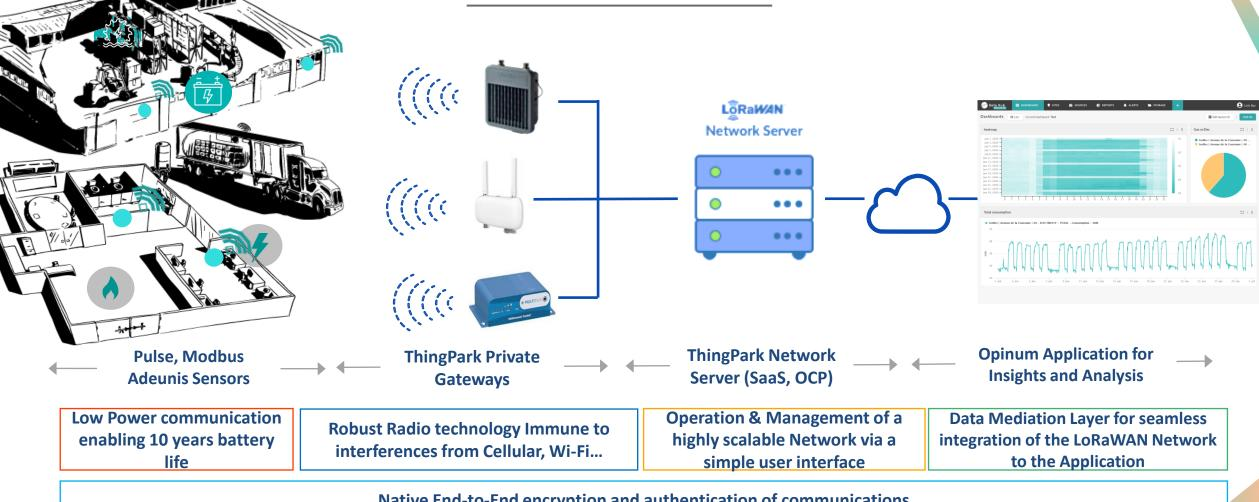
#### Usage

- Public & private networks
- ✓ Network scalability
- Easy to install, simple to operate and do not rely on wires



## Transform Energy Data Into Useful Information

- How Does It Work?



Native End-to-End encryption and authentication of communications







# Opinum


Louise Baufays





## The First Datahub Designed for Energy & Environmental Actors

Actility



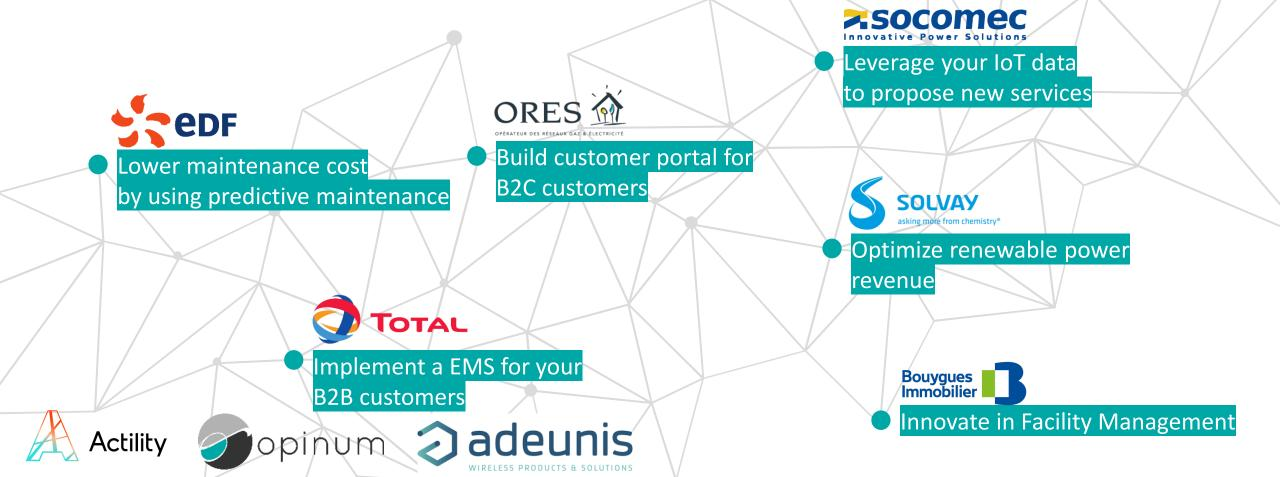


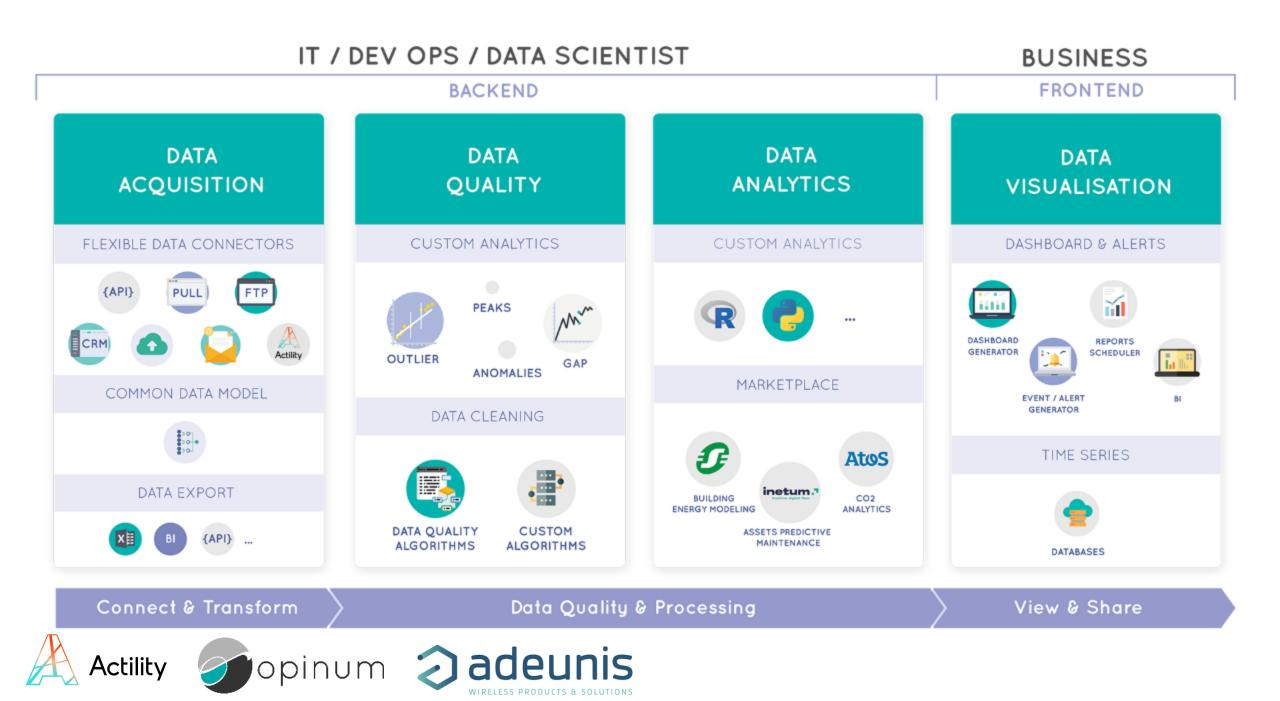
Opinum contributes to a better environment and to the energy transition with a **Data Hub** letting energy and environmental actors **leverage the untapped potential of data** 





Data Hub is the foundation to rapidly build data-oriented applications to improve operations, engage with customers and generate new revenue from digital products.





## Backbone of your digital transformation





## **Success Stories**

Shmuel Solomon Luke CARDEN Louise Baufays



## Vietnam - DEEP C Industrial Zones Use Case

#### Customer

- DEEP C Industrial Zones is a large industrial infrastructure operator based in Vietnam.
   The need:
- Understand the existing electrical distribution model, collect and analyze customers energy consumption data, reduce energy spends and reduce manual tasks.
- "Since we were operating on a large area, we needed an automation solution to collect information to better organize our own activities and also needed a solution to process this data in the most practical way possible...." says Niels Hubert, COO of DEEP C Green Energy, one of the group's entities.

#### **The Solution:**

 Centralized ThingPark Enterprise & Opinum analytics, as well as smart meters that were installed across the big industrial infrastructure to automate the collection and analysis of energical environmental d









Solvay Energy Services is a Power & Gas Utility company in France. They also act as an integrator for third party energy procuders. They use Data Hub to collect SCADA data alongside with pricing information to forecast production and act on negative prices.

- ightarrow Wind & Solar SCADA integration
- $\rightarrow$  Active management of negative price
- $\rightarrow$  Alerting & reporting
- $\rightarrow$  EPEX & weather forecast data integration





## Key numbers

- $\rightarrow$  100+ Wind & Solar farms
- $\rightarrow$  Since 2019
- $\rightarrow$  5min based data

## Denmark- Smart Industry Use Case

#### Customer

 Manufacturer located in Denmark with 5 buildings and 50 sub meters

#### The need:

- Monitor the water consumption of sub water meters
- Determine the equipment's using the most energy and need to be upgraded

#### **The Solution:**

 Adeunis pulse IoT device installed on every sub meter. The data analytics were provided by a partner solution provider in Denmark



► 1 Start

VIRELESS PRODUCTS & SOLUTIONSILITY - Confidential





4 Maintain

33



# Live Demo

## Shmuel Solomon Louise Baufays



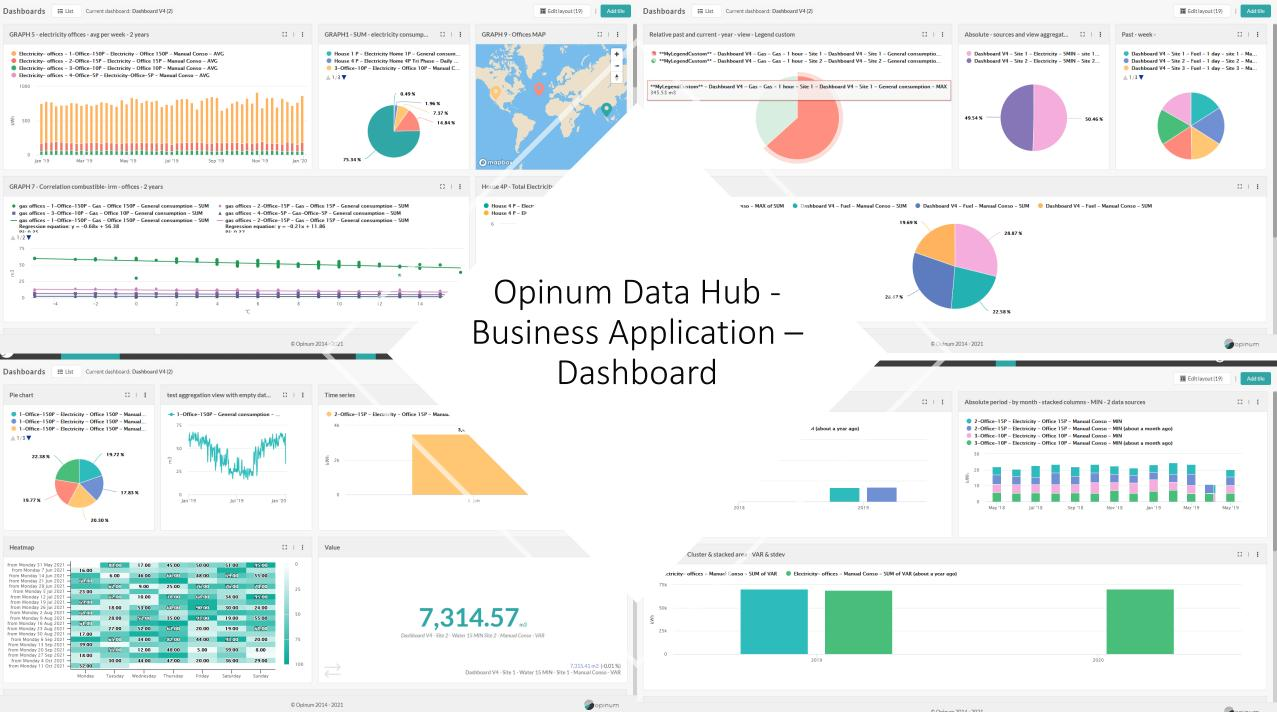
## ThingPark Enterprise - Actility Energy Optimization Backend Solution Dashboard

Applications Location Radio Traffic History Radio Statistics Last 10 Packets No uplink activity alarm settings

Information

Status

DEVICE INFORMATION						DEVICE STATUS			
	Name  Name  Pulse New model				/	Connection: Power Source ① Battery		CTIVE	CLASS A
Manufacturer 🕄		Model 🕚 Pulse Sensor		•	=	Last Downlink Yesterday - 15:32:35 Average Packets 3.0 packet(s)/day			
DevAddr 🚯		DevEUI 1 00-18-B2-40-00-00-5B-16				· ·			
Additional Information (1)						APPLICATION ()			
Adeunis LoRaWAN Pulse Device - Smart Energy Solution with Opinum App						Application  Tpx-IoT-Flow Labs	•	<i>d</i>	Ū
	SEND DOWNLI	NK Last update Shmuel Solomon - I	REMOVE DEVICE			ADD AN APPLIC	CATION	1	Û
			Actility ThingPark Enterp	rise Backend					25



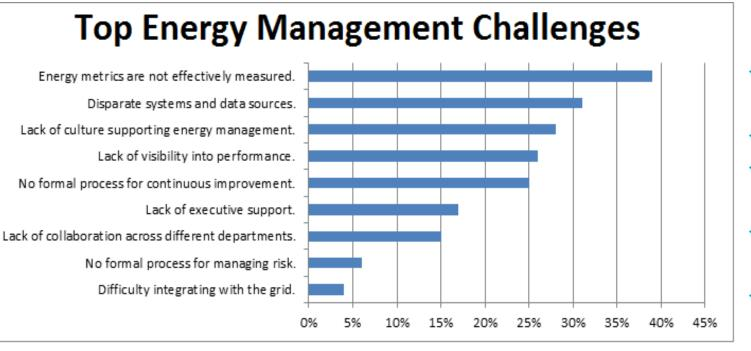
# Summary

### Shmuel Solomon



Actility, Opinum, Adeunis A Combined Energy Solution

utionsility - Confidential



We solve 6 out of the 9 Energy Management Challenges  Monitor hundreds of remote sites in a unified portal

- ✓ Integrate with existing **meters & systems**
- Understand and visualize the energy profile of your organization
- Helps better energy planning with predefined targets / KPIs
- Improve energy budgeting corresponding to the plan
- Helps better capacity utilization, reduced maintenance & man-power
- ✓ Improve **system up-time**
- Provide easy accessibility, usability, management & control
- Available as on-premise & cloud-based application

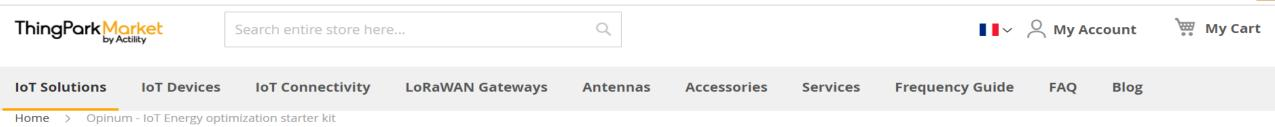






#### Get your start kit here

#### https://market.thingpark.com/energy-optimization-starter-kit.html







#### ACTILITY - IOT ENERGY OPTIMIZATION STARTER KIT

#### Be the first to review this product

**The Energy Optimization Starter Kit** dedicates technology to identify precisely how, when, and where the energy is being consumed and how best to implement energy-saving measures.


Please refer to the Product Information section below to obtain technical and setup instructions for this kit.

IN STOCK COMMERCIALLY AVAILABLE Notify me when the price drops

**RF** Region

AS923 EU868 US915







# Thank You!

Continue the discussion and contact Opinum, Adeunis and Actility

Technical and commercial experts directly at:

Luke CARDEN <u>I.carden@adeunis.com</u>

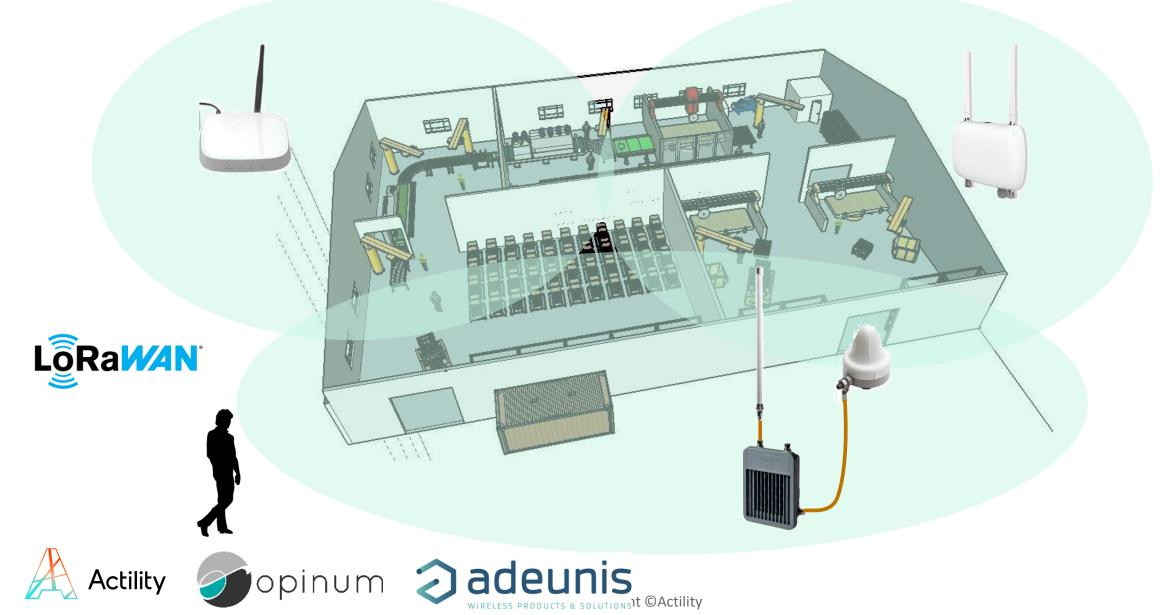
Louise Baufays – <u>lob@opinum.com</u>

Shmuel Solomon - <u>shmuel.solomon@actility.com</u>

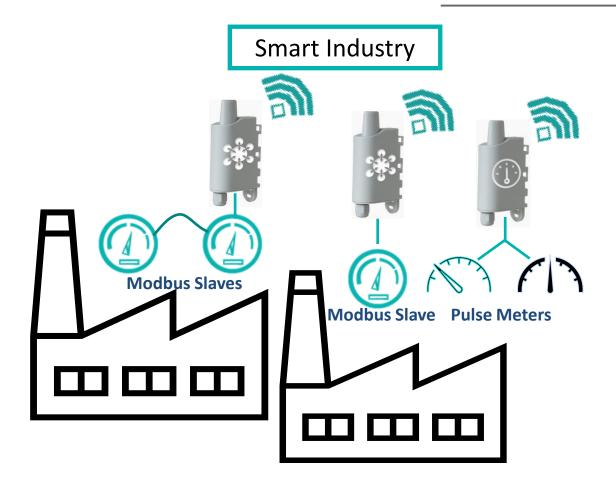
# Annex



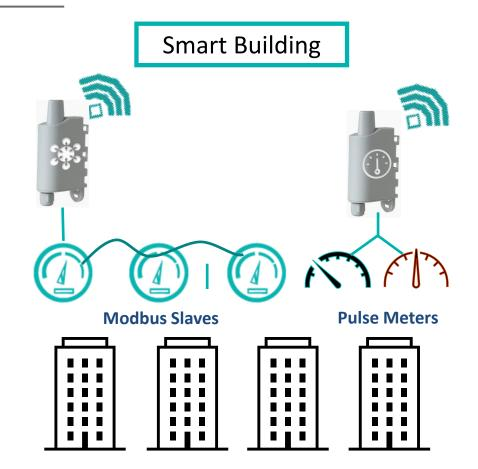
# LoRaWAN<sup>™</sup> macro-diversity provides robust connectivity Indoor, outdoor and in motion



### Collect Physical Energy Data And Submit Wireless



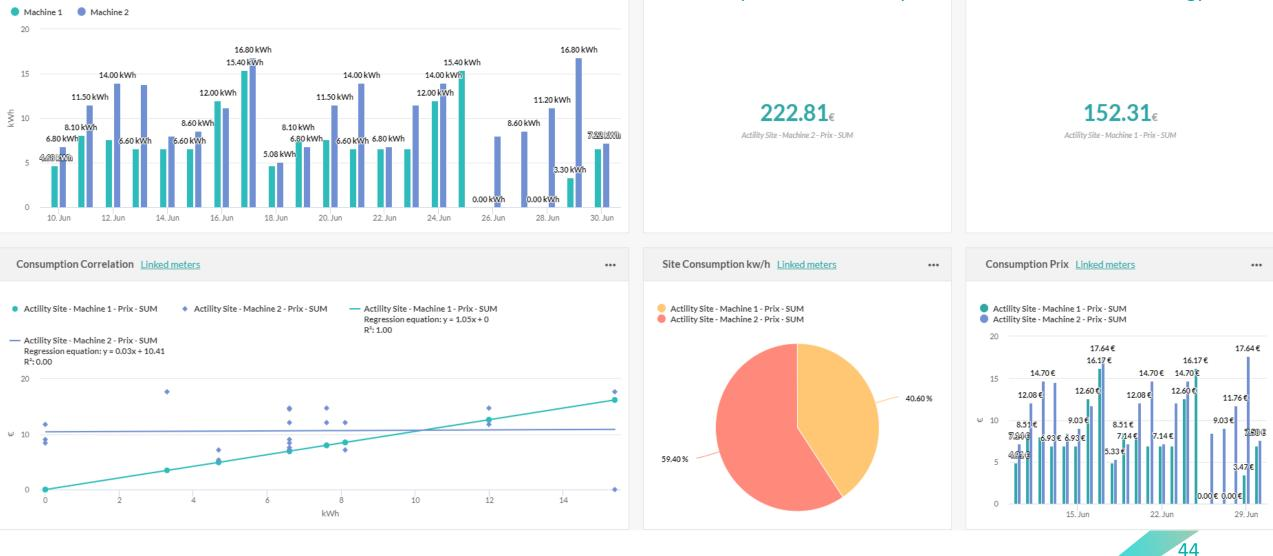
Pulse sensor is connected directly to the machine. It counts electrical pulses. The counting of pulses is done in the sensor. The counters are then sent at a programmable frequency (for example every hour) through the LoRaWAN network.



Modbus interface, acts as a Modbus master, manages up to 20 slaves connected to a wired bus (RS232/RS485) RTU mode (Remote Terminal Unit). It enables to read and write Modbus equipment registers through the LoRaWAN network

## opinum Business Application – Dashboard

Build Custom Dashboards – Pie Chart, Time Series, Benchmark, Relationship Correlations, Map and more to best visualize energy data





Visualize and analyze standardized data relationship that may exist - The example below presents a scatter diagram and the calculated value of 'r', which tells whether the data are linearly related. In this example electricity consumption of two industrial machines are analyzed.



Copyright ©Actility



### **Business Application – Data Analytics**

Seek and analyze standardized data relationship that may exist – In this example an heatmap which allows to analyze the intensity of energy use on two-time axes. The more intense the color, the more consumption there is. We can see that the building energy consumption is distributed over time in quite standardized way.

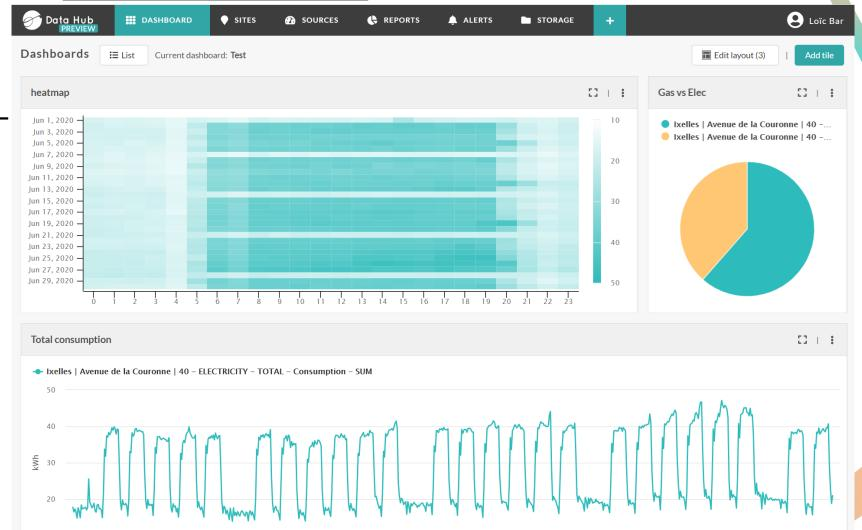
10

1 lun

3 Jun

5 Jun

7 Jun



13. lun

11 / lur

9 lun

15. lun

17. lun

19. lun

21. lun

23. lun

27. lun

25 Jun

29. Jun

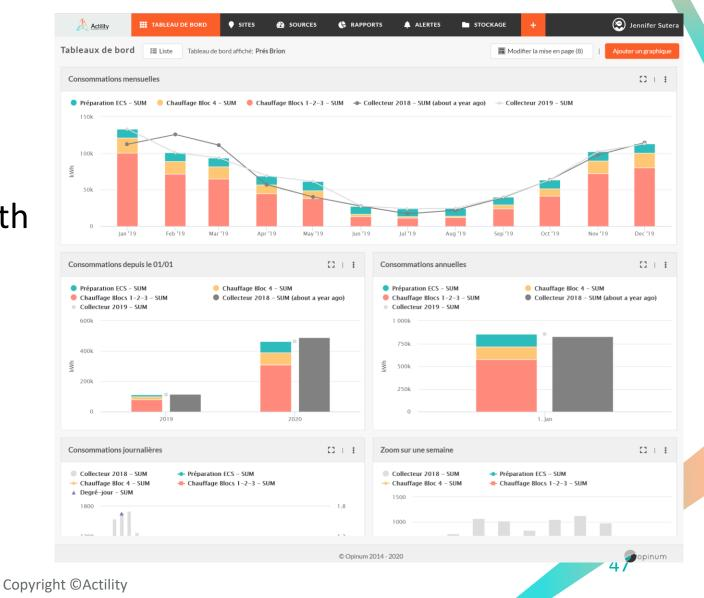
1. Jul



### **Business Application**

#### Unlocks meaningful insights:

- Connect all energy IoT devices.
- Centralizes entire energy data in one single place.
- Detect abnormal energy usage with meaningful dashboards.
- Share dashboards across the organization.
- Export and share data.





## **Business Application**

Electric

Remove the complexity of managing energy related data through:

- Units management
- Time zone management
- Multi-source, multi-site environment
- Edit data model to fit your needs APIs for automatic integration
- Integration with third party applications.
- Interoperability of data.
- Extension of web portal functionalities.
- Integrated & flexible ETL system.

<b>Variables</b> Modifier ces paramètres peut d	🖬 Créer une variable calculée								
ID/Mapping config 🚱	Nom	Unité		Granularité		Type de quantité		Par défaut	
15211 #•	Phase A Index	Kilowatt-heure	•	15	Minute •	Cumulatif	•	OFF	÷
15212 #-	Phase B Index	Kilowatt-heure	•	15	Minute -	Cumulatif	•	OFF	Î
15213 #•	Phase C Index	Kilowatt-heure	•	15	Minute -	Cumulatif	•	OFF	Î
15214 #-	Phase A comsumption	Kilowatt-heure	•	15	Minute 👻	Intégré	•	OFF	
15215 #-	Phase B comsumption	Kilowatt-heure	•	15	Minute -	Intégré	•	OFF	Î
15216 #-	Phase C comsumption	Kilowatt-heure	•	15	Minute -	Intégré	•	OFF	
15217 #-	Comsumption index	Kilowatt-heure	•	15	Minute 👻	Cumulatif	•	OFF	Î
15218 #-	Total consumption	Kilowatt-heure	•	15	Minute 👻	Intégré	•	OFF	1
99689 #-	Phase A total	Kilowatt-heure	•	15	Minute 👻	Intégré	•	OFF	Î
99690 # <del>*</del>	Phase B total	Kilowatt-heure	•	15	Minute 👻	Intégré	•	OFF	Î
99691 #-	Phase C total	Kilowatt-heure	•	15	Minute 👻	Intégré	•	OFF	Î
99692 # <del>*</del>	Index comsumption Phas	Kilowatt-heure	•	15	Minute 👻	Cumulatif	•	OFF	1
99693 #-	Index comsumption Phas	Kilowatt-heure	•	15	Minute 👻	Cumulatif	-	OFF	1
99694 # <del>*</del>	Index comsumption Phas	Kilowatt-heure	•	15	Minute 👻	Cumulatif	•	OFF	1
99695 # <del>*</del>	Index production Phase ,	Kilowatt-heure	•	15	Minute -	Cumulatif	•	OFF	ŧ
99696 # <del>*</del>	Index production Phase	Kilowatt-heure	•	15	Minute -	Cumulatif	•	OFF	
99697 #-	Index production Phase	Kilowatt-heure	•	15	Minute 👻	Cumulatif	•	OFF	Î
99698 #-	Index Total	Kilowatt-heure	-	15	Minute 👻	Cumulatif	-	OFF	Î
99699 #-	Production index	Kilowatt-heure	•	15	Minute -	Cumulatif	•	OFF	Î
99700 #•	Phase A production	Kilowatt-heure	•	15	Minute 👻	Intégré	•	OFF	Î
99701 #•	Phase B production	Kilowatt-heure	•	15	Minute -	Intégré	•	OFF	Î
99702 #•	Phase C production	Kilowatt-heure	•	15	Minute -	Intégré	•	OFF	Û
99703 #•	Total Usage	Kilowatt-heure	-	15	Minute -	Cumulatif	•	OFF	



### **Business Application**

#### Enables automatic management tools:

- Reports engine.
- Rules and Alerts be notified when an equipment is over consuming energy.
- Use machine learning to predict behavior and trends.

#### Flexible – Agnostic to algorithms:

 Allows clients to visualize, edit and add their own algorithms for data processing and enables additional client autonomy

Edit Alert Settings										
Alter the settings for this al	ert									
Information Notifications Exceptions Schedules History										
General information										
FRIENDLY NAME			SITE							
High level consumption		Actility Sit	-							
GOURCE		VARIABLE		THRESHOLD						
Machine 1 👻		Consommation	*	High		*				
VALUE		ALERT TYPE	GRANULARITY							
3	kWh	Rolling	-	1	Day	*				
AGGREGATION										
SUM	*									
0 Constants (0)	<b>±</b> D	ownload sample data								
<b>H</b>	1 2 3 4	<pre>set Variables conso &lt;- inputVariables\$Conso\$TimeSeries\$Values surface &lt;- inputForms\$Surface</pre>								
85	5 6 7 8	t <- inputVariables\$Conso\$TimeSeries\$Dates								
	9 10									
-	9	<pre># Build Output result &lt;- list(Time</pre>		ta.frame(D	ates - t, Val	ues = da				