

Key Infrastructure and LoRaWAN Network Server features for industrial IoT deployments

How to deploy a reliable network from day one? What are the main caveats and pitfalls ? What are the differences between Open Source and professionally supported LNS solutions ?

Copyright ©Actility - Confidential

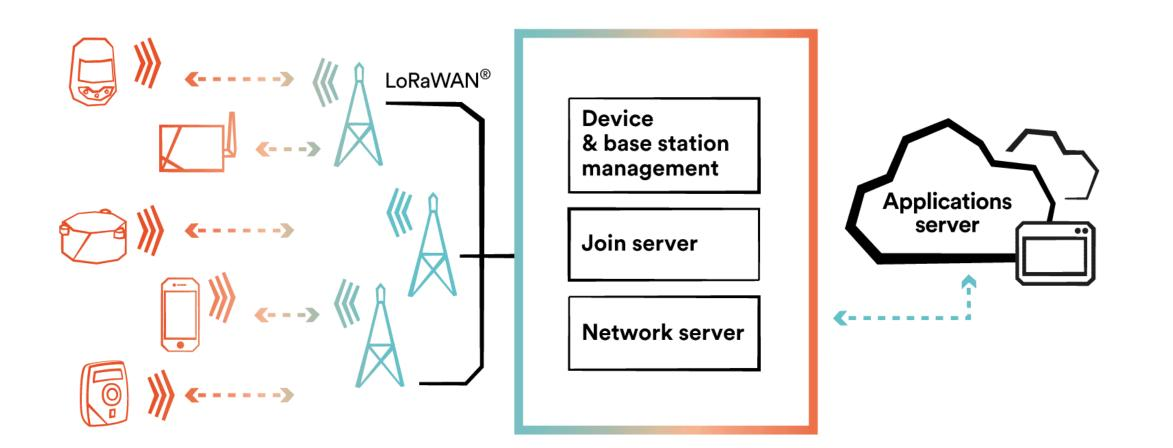
Agenda - Field Experience

- Based on extensive experience with large (and small) enterprise customers:
- Number of gateways, number of devices,...
- Actility was able to « destiller » the Key Features, around
 - LNS
 - Gateway & device
 - AS integration
 - Management/ Operational excellence
 - Infra
 - Non-funtional
 - Quality
 - Support & Maintenance

Solution Components



Solution Overview



Gateways and Gateway Software



Does the **Gateway Software** provide the right level of:

- Security:
 - Secure VPN (IPSec/TLS) between GW and LNS
 - PKI management
- Reliability:
 - Packet queuing (e.g. backhaul outage)
 - Backhaul failover (e.g. ethernet <-> 4G)
- Troubleshooting:
 - Remote support access
 - \circ $\,$ RF & WAN statistics in the OSS $\,$
 - o RF Spectrum Scan

Actility

• Manageability:

- Remote software upgrade
- RF channel management (incl. Multi-RF boards)
- Packet filtering based on NetID
- Optimized Backhaul data consumption (e.g. satellite/4G)
- Feature uniformity:
 - Management functions independent from GW Vendor/Type/Region/Reference Design/OS/etc.

LNS role

LoRaWAN[™] Network Server (LNS) implements the MAC layer of LoRaWAN[™] standard:

- Uplink:
 - Data routing to Application Servers or to home LNS (roaming)
 - Verify message integrity (via MIC)
 - Uplink frame deduplication (RF macro diversity or frame repetition by the device)
 - Adaptive Data Rate
- Downlink:
 - Route selection/optimization
 - Downlink scheduling: RX1, RX2, RXC, pingslots
- MAC Layer management
 - MAC commands (per device)
 - MAC-level acknowledgments
 - MAC-level security, e.g. replay attack detection and mitigation

Does LNS support...? (1/3)

	Does LNS support?	Having this feature allows
dard	the latest LoRaWAN [™] specification (v1.0.4 & v1.1)	onboarding all LoRaWAN [™] -compliant devices, without exclusion.
Standard	all regional profiles (aka ISM Bands)	supporting LoRaWAN [™] deployments anywhere, in any region of the world.
ORAWAN	the latest LoRaWAN [™] backend interfaces specification (v1.1)	supporting the latest roaming and OTA activation features, whatever the LNS NetID.
LoRa	class B	reducing downlink latency of battery-powered sensors, for actuation use-cases (e.g., close water or gas valve).
Reliability	RF macro diversity, i.e., ability to route the device's uplink packets through multiple gateways	Boosting radio coverage & capacity by deploying additional gateways where needed. RF macro diversity guarantees service continuity in case of gateway outage. A centralized LNS architecture is key for Self-Organizing Networks (SON), i.e., gateway addition and withdrawal does not require additional configuration.
Re	high availability architecture with automatic database synchronization	deploying reliable, fault-tolerant LNS cluster with zero-touch operation through automated failover/failback. Geo-redundant architectures are essential for Disaster Recovery Plan (DRP).
A	Actility	Copyright ©Actility - Confidential

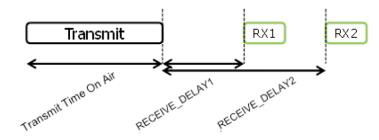


	Does LNS support?	Having this feature allows			
erability		isolating LoRaWAN traffic between different tenants: i.e. uplink packets for network-B cannot be routed through network-A's RAN except in case of roaming agreement.			
Oper	remote gateway configuration	online update of the gateway's RF configuration (channel plan, antenna gain) as well as remote maintenance.			
lded es	multicast	optimizing downlink spectral efficiency to support firmware upgrade over the air (FUOTA) and smart lighting use-cases.			
/alue-Added Services	passive roaming	supporting collaborative networks to extend RF coverage.			
Val S	embedded Join Server (JS) function	local processing of OTA activation requests, in absence of a standalone JS.			

Does LNS support...? (3/3)

	Does LNS support?	Having this feature allows
ce (QoS)	smart selection of the best gateway to route downlink packets to each device	operating a heterogeneous LoRaWAN network with a mix of outdoor macro (up to 72 channels) and indoor pico gateways (typically 8-channels) while offering the best downlink QoS to each device according to its link quality and mobility profile.
ty of Servi	smart selection of the downlink transmission slot for each packet	improving DL spectral efficiency, prioritizing the transmission slot that offers the best link budget, the most optimum data rate while fulfilling the regulatory limits (duty cycle, dwell time).
Qualit	advanced ADR mechanisms	offering the best trade-off between QoS (packet error rate, RF overlapping) and device's power consumption, to maximize its battery lifetime and reduce TCO.

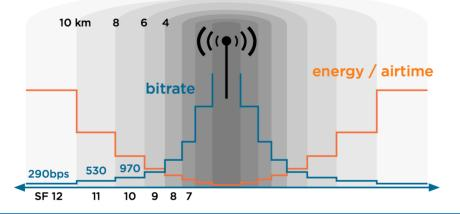


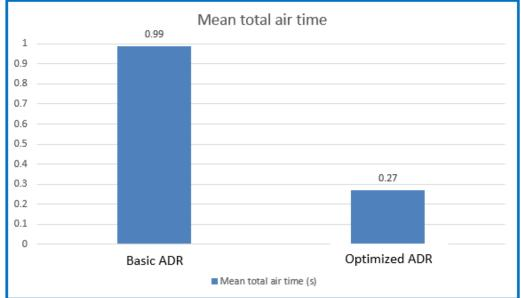


ADR is key for LoRaWAN

An efficient ADR mechanism shall:

- Dynamically adapt the device's transmission parameters (TxPower, number of transmissions, data rate) according to the quality of the device-BS radio link
- Minimize the device's battery consumption while fulfilling the target quality metrics (especially the uplink packet error rate)
- Adjust its reactivity to avoid too volatile decisions (increasing signaling overhead induced by MAC commands) or slow response to abrupt RF changes (e.g. the nearest GW to the device goes down)





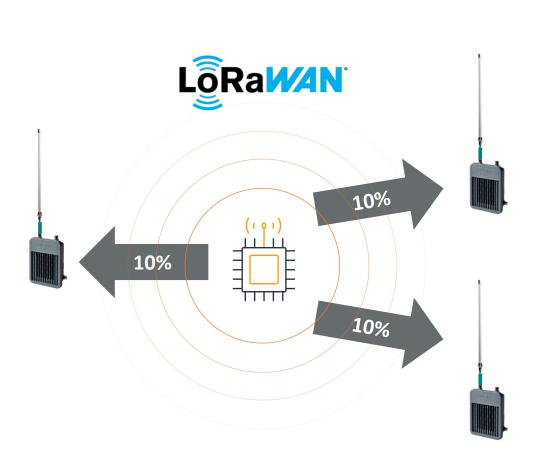
Field tests show significant reduction (-72%) of average total air-time per uplink frame counter.

Performance benchmark by IIoT integrators

Field tests conducted by a Singaporean industrial IoT system integrator

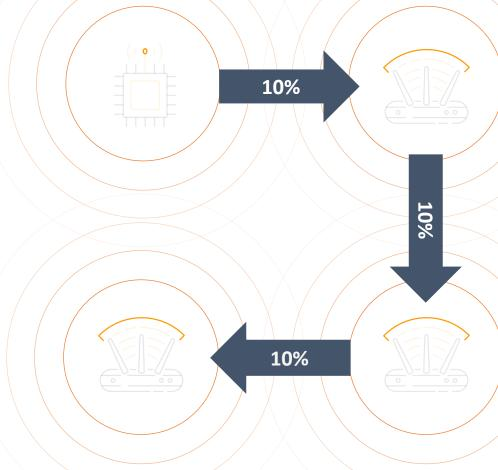
Number of Nodes = 2 Message Length = 51 Confirmed Message Modem number of attempts = 1 Application retries until no error Actility SaaS Message Duration	%Message Received by Actility TPE						
Attempts 2 3 5 6 7 8 9 10 12 Grand Total 1 96.24% 0.92% 0.06% 0.92% 0.03% 0.03% 0.00% 0.00% 98.32% 2 0.00% 0.00% 0.06% 1.20% 0.03% 0.00% 0.00% 98.32% 3 0.00% 0.00% 0.00% 0.00% 0.00% 0.00% 0.00% 0.00% 0.00% 0.00% 0.00% 0.00% 0.00% 0.00% 0.03% 0.00% 0.03% 1.39% 0.00% 0.00% 0.00% 0.00% 0.00% 0.02% 0.23% 0.00% <td< th=""><th>14 100.00% Grand Total 100.00% Server receives 100% of the</th><th>Number of Nodes = 2 Confirmed Message Modem Retry = 1</th><th>% ACI Hour ▼ RX 0 1</th><th>K Received (Node) WIN1 RXWIN2 NOACK 64.53% 0.28% 35.20% 71.98% 0.29% 27.73%</th><th>% Message Recei Hour</th><th>Not Receivd 5% 6.15%</th><th></th></td<>	14 100.00% Grand Total 100.00% Server receives 100% of the	Number of Nodes = 2 Confirmed Message Modem Retry = 1	% ACI Hour ▼ RX 0 1	K Received (Node) WIN1 RXWIN2 NOACK 64.53% 0.28% 35.20% 71.98% 0.29% 27.73%	% Message Recei Hour	Not Receivd 5% 6.15%	
96.24% of the message is successfully sent out within 1 attempt with message interval of 2 seconds .	messages.	Delay vs ACK (Node) Delay ▼ RXWIN1 RXWIN2 NOACK 2 67.50% 0.90% 31.60% 4 70.40% 0.50% 29.10% 6 70.80% 0.20% 29.00%	2 3 3 4 5 6 7	61.42% 0.59% 37.98% 61.23% 0.31% 38.46% 70.87% 0.65% 28.48% 69.26% 0.00% 30.74% 67.59% 0.93% 31.48% 60.00% 0.74% 32.26%	2 90.21 3 87.08 4 89.97 5 88.67 6 87.50 7 87.41	8% 12.92% 7% 10.03% 7% 11.33% 0% 12.50%	
		8 64.90% 0.30% 34.80% 10 67.20% 0.20% 32.60% 12 65.90% 0.50% 3.60% 14 65.50% 0.20% 34.30% 16 68.20% 0.40% 31.40% 18 65.70% 0.70% 33.60%	8 9 10 11 12 13	56.06% 0.00% 43.94% 74.63% 0.98% 24.39% 68.09% 0.53% 31.37% 67.35% 0.96% 31.69% 71.74% 0.62% 27.64% 70.19% 0.17% 29.64%	8 87.88 9 91.71 10 91.27 11 90.67 12 89.22 13 89.27	8.29% 7% 8.73% 7% 9.33% 9% 10.71%	
		20 64.50% 0.30% 35.20% Grand Tota 67.06% 0.42% 32.52% Delay 5 4 Message rate = 1 2 96.10% 3.70% 1.60% 1 Message per 5.0 seconds	14 15 16 17 18	66.93% 0.32% 32.74% 67.21% 0.32% 32.47% 64.52% 0.00% 35.48% 67.25% 0.39% 32.36% 65.19% 0.21% 34.60%	14 91.49 15 88.96 16 87.63 17 92.44 18 89.87	9% 8.51% 6% 11.04% 3% 12.37% 4% 7.56% 7% 10.13%	
		6 96.30% 3.50% 8 96.70% 3.30% 10 97.00% 2.90% 12 96.10% 3.80% 14 96.80% 3.10%	19 20 21 22 23 Grand Tot	68.22% 0.22% 31.56% 67.63% 0.24% 32.13% 65.93% 0.49% 33.58% 63.59% 0.53% 35.88% 65.68% 0.54% 33.78% 67.06% 0.42% 32.52%	19 91.33 20 93.05 21 89.46 22 92.35 23 92.76 Grand Tot 90.34	5% 6.95% 6% 10.54% 5% 7.65% 6% 7.24%	
		16 97.00% 2.90% 18 96.80% 3.20% 20 97.80% 2.20% Grand Total 96.89% 3.02%	© 2020 Medisys Innovation. All Ris		erver receives 90.34 ressages.	% of the	ation schnology

Benefits of LoRaWAN macro diversity (versus mesh)



LoRaWAN macro diversity: Packet is lost only if lost on all 3 antennas:

PER=0.1³=0.001**=0.1%** Actility



Mesh: Packet is received only if not lost on any hop

PER=1-0.9³**=27%**

Copyright ©Actility - Confidential

Application Server Integration

Does the LNS provide professionally supported **payload drivers** for LoRaWAN devices?



Can custom drivers be added?

Does the LNS provide Cloud Connectors?

Generic Connectors:

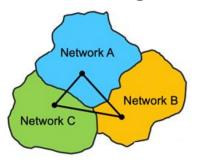
- HTTP
- MQTT
- AMQP

IoT Platform Connectors:

- AWS IoT
- Azure IoT Hub/Central
- ThingWorx
- IBM Watson
- Here Technologies
- Cumulocity
- Yandex
- SAP
- Etc.

Value Added Services

Does the solution provide **LoRaWAN Roaming**?

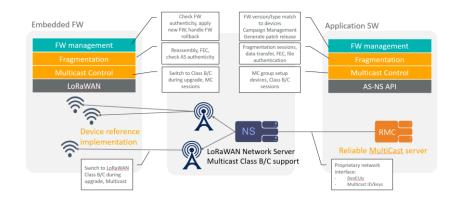


Is the solution LoRaWAN BackEnd Interface based? Does the solution provide **TDOA/RSSI Geolocation**?



Is the geolocation solution fully integrated?

Does the solution provide **FUOTA?**



Operational Excellence



Ease of Deployment

What are the ways for Device provisioning? (batch, API) Is **device provisioning** through use of standard-based QR code supported?

TR005 LoRaWAN® Device Identification QR Codes Standard tagging scheme for LoRaWAN® devices to simplify the device onboarding onto a LoRaWAN® network.

 SchemalD:
 D0

 JoinEUI:
 11-22-33-44-55-66-77-88

 DevEUI:
 AA-BB-CC-DD-EE-FF-00-11

 ProfileID:
 AABB-1122

 OwnerToken:
 AABBCCDDEEFF

 SerNum:
 YYWWNNNNN

 Proprietary:
 FOOBAR

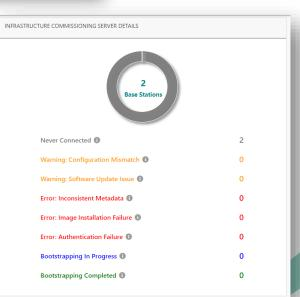
 CheckSum:
 AF2C





Can **Gateway deployment** be done via Zero-Touch Configuration Server?

Configure Network Interfaces. When two interfaces are defined, the failover mechanism will automatically switch inter	erfaces upon failure.	
Primary Network Interface [*]	Secondary Network Interface 0	
Ethernet -	Cellular	
ETHERNET	CELLULAR	
Bandwidth Constraint [®]	Bandwidth Constraint [®] 💿	
no-constraint 👻	limited	•
DHCP	APN" 💿	
	orange.fr	
	User 💿	
	User	



Does the supplier provide tools for Network Analysis?



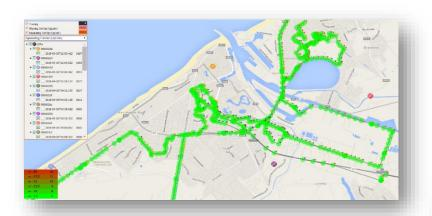
Packet Logger Log of all UL & DL messages incl. MAC messages & payload decoding ("wireshark" for LoRaWAN)







Network Survey LoRaWAN coverage test analysis tool





Spectrum Analysis

Base Station Radio Frequency scan analysis



Base Station Troubleshooting

Does the solution provide Advanced alarm management?

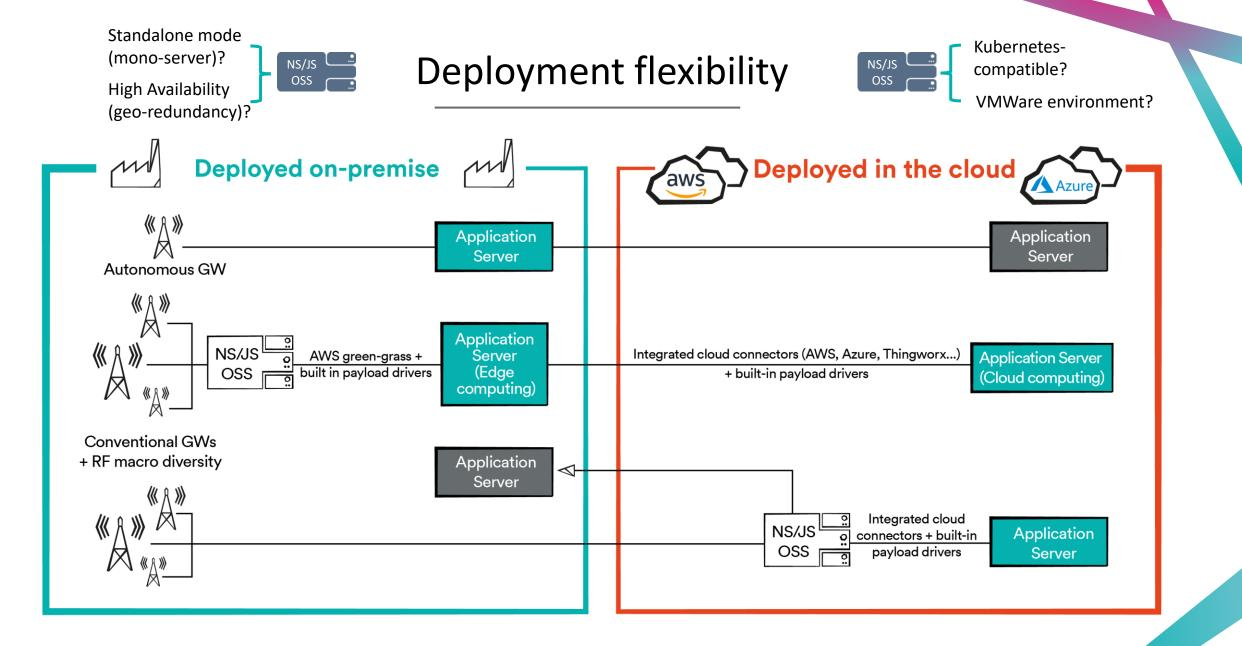
13	of 13	Active filters: Min. state: IN	IDETERMINATE X Acked: No X Clear all Edit fil	iters				Show: 100
		State 🗘	Alarm Name	Base Station Name	LRR-ID	Creation Date	Last Update	Acked 🌻
	~	WARNING	Unusually high level of invalid uplink physical CRC	Showroom new conduit	10-00-00-35	Today - 13:35:01	Today - 13:40:02	R
	~	MAJOR	Time synchronization lost	Conduit Bruno	10-00-00-33	06/08/21 - 07:50:27	Today - 13:36:15	<i>S</i> C
	~	CRITICAL	Base station connection status	nikita gateway	10-00-02-62	08/10/21 - 18:17:19	08/10/21 - 18:17:19	R
1	~	CRITICAL	Base station connection status	GW_Twx_Lora	10-00-02-D9	30/09/21 - 03:40:02	30/09/21 - 03:40:02	R
1	~	CRITICAL	Base station connection status	Uros GW Showroom #2	10-00-02-87	16/09/21 - 18:29:23	16/09/21 - 18:29:23	R
	~	MAJOR	Unusually high CPU usage level	Uros GW Showroom #2	10-00-02-87	16/09/21 - 18:27:38	16/09/21 - 18:27:38	R
1	~	CRITICAL	Base station connection status	Cloudgate community	10-00-00-BA	15/04/21 - 14:24:15	15/04/21 - 14:24:15	×
	~	MAJOR	Unusually high file system usage level	Cloudgate community	10-00-00-ВА	12/04/21 - 12:05:42	15/04/21 - 14:22:12	R
1	~	MAJOR	Time synchronization lost	Cloudgate community	10-00-00-BA	12/04/21 - 12:05:42	15/04/21 - 14:22:12	R
	~	CRITICAL	Abnormal log activation	Cloudgate community	10-00-00-BA	12/04/21 - 12:05:42	12/04/21 - 12:05:42	Z

Does the solution provide **HW agnostic remote access** to the gateway for advanced Troubleshooting?

 • Troubleshooting
Ping Ping LRCs Dump configuration files Get current radio configuration Network IPsec System Logs Last restart cause Last reboot cause
Back

Deployment Architecture







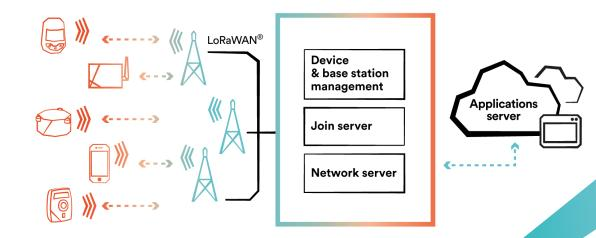
Is it secure enough for production? (1/2)

Protocol security LoRaWAN

- Does LNS implement <u>LoRaWAN security best practices</u> (e.g. to mitigate replay attacks)?
- Does LNS support E2E payload encryption between device and AS?
- Does the solution support a standalone Join Server? Does JS use HSM to store device keys?

Interface security

- How is GW-LNS interface secured? Does it support both IPSec and TLS options?
- How does the GW securely retrieve its certificate (PKI Management)?
- How is LNS-AS interface secured?





Is it secure enough for production? (2/2)


Infrastructure security

- How are Operating System and database security patches delivered?
- Application security
 - Secure end-user access: multi-factor authentication or delegated authentication
 - Brute force mitigation techniques
 - Role and permission management: read-only vs. read/write
 - How is remote access to gateways or LNS/OSS secured?
 - Periodic security audits? Bounty program?

Is the solution ready to pass the security audits of enterprise's IT department?

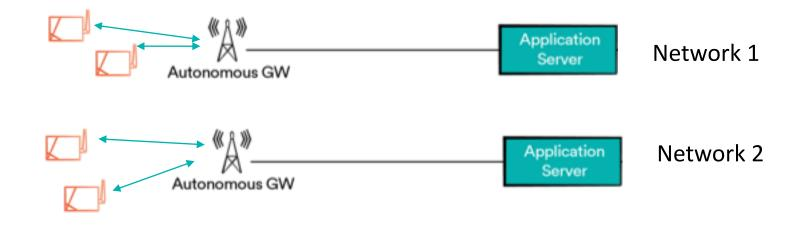


- How many devices and gateways can the solution support?
- How dense can the network scale (collision management)?
- What is the peak traffic rate (packets/sec) supported by the solution?
- Can it scale-up (vertically)?
 Is there a clear hardware/sizing profile per deployment segment?
- Can the solution components scale-out (horizontally), e.g. database sharding...?
- Are E2E load & stress test reports available?



Limitations of Embedded NS solution

• Loss of macro diversity when multiple gateways are deployed



- Complexify architecture and operational cost:
 - devices & gateways should be paired during installation
 - devices keys are stored on multiple platform
 - Firmware upgrade is complex and not scalable

Non-functional requirements



How to select your supplier ?

- Company Profile:
 - Investment with LoRaWAN
 - Is your supplier an active member of the LoRa Alliance / membership level ?
 - Is LoRaWAN network server the core business of your supplier ?
 - Size
 - Size of R&D dedicated to LoRaWAN products ?
 - Size of support and operation team ?

Reference

- What is the total number of gateways & devices and messages / year managed by the Supplier?
- Can the Supplier provide Enterprise references in all Regions (ISM band & certification)?
- Trust
 - Is you supplier ISO9001 certified?
 - Can the supplier provide code-escrow agreements?

How to select your supplier ?

- Product development
 - What is the size of R&D ?
 - Does your supplier provide a product roadmap?
 - Is your supplier innovative and driving the standard ?
 - Does the Supplier own all required IPR?
- Quality:
 - Is the Supplier ISO 9001 certified?
 - Does your supplier provide bug bixes, at which rate ?
 - How is **testing** of the solution done?
 - Load testing? Regression testing? Record-replay testing?
 - Include bench reports, metrics, etc.

How to select your supplier ?

- Support
 - How can your supplier help you for the deployment with professional services?
 - Network sizing, coverage, and capacity analysis
 - Manage services
 - Can the Supplier provide 24/7 support with corresponding SLA?
 - Is the Supplier entirely managing system upgrades?
 - Is the upgrade release process documented?

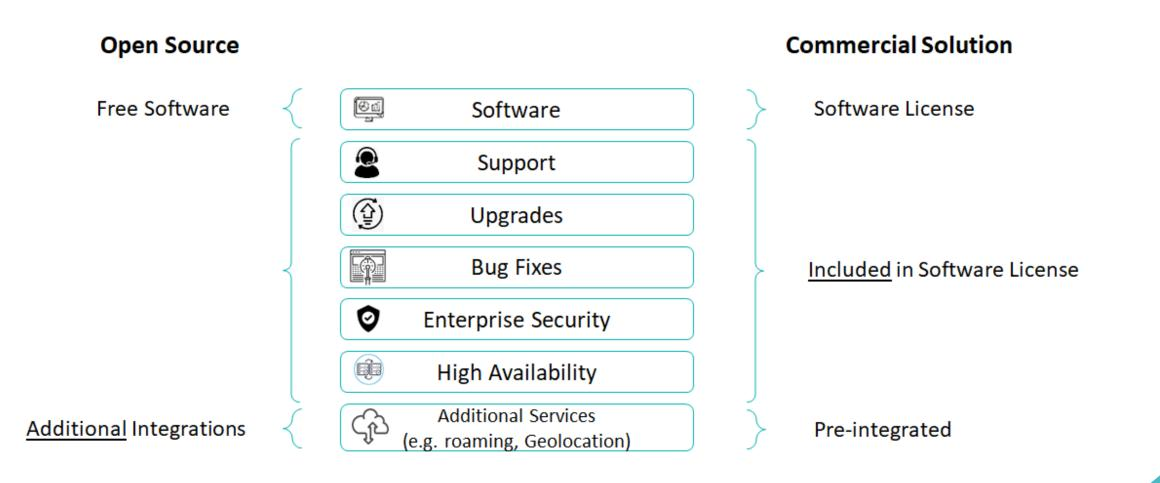
Questions on Open source

- How big is the support community ?
 - Is the community providing frequent patch or fix update ?
 - What is the commitment to have the software available in 2/3 years.
- Free software doesn't mean zero cost & free support...
 - Do you intend to build your own infrastructure ?
 - Do you intend to create a support team ?
 - Are you ready to invest in R&D effort ?
- Is connectivity your main business ?
- Have you calculated all the hidden cost ?
 - Non-regression testing, upgrade management

v2.0.5 (Latest) on 6 Jun 2020
+ 3 releases
Packages
No packages published

Open Source Packet Forwarder contributors & status

Make the right TCO Comparison!



Wrap up and Q&A



Wrap up - Key feature Checklist

The questionnaire to help you select your LoRaWAN Network Solution:

ution Components	
ateways	
Is the LNS hardware-agnostic?	
If so, which gateway manufacturers have been integrated?	
Does the Gateway Software provide the right level of:	
- Security	
- Reliability	
- Manageability & Troubleshooting?	
NS	
Does the LNS support the latest LoRaWAN™ specification (v1.0.4 & v1.1)	
Does the LNS support all regional profiles (aka ISM Bands)	
Does the LNS support the latest LoRaWAN™ backend interfaces specification (v1.1)	
Does the LNS support class B	
Does the LNS support RF macro diversity, i.e., ability to route the device's uplink packets through m	ultiple gateways
Does the LNS support high availability architecture with automatic database synchronization	
Does the LNS support multi-tenant traffic segregation	
Does the LNS support remote gateway configuration	
Does the LNS support multicast	
Does the LNS support passive roaming	
Does the LNS support embedded Join Server (JS) function	
Does the LNS support smart selection of the best gateway to route downlink packets to each device	9
Does the LNS support smart selection of the downlink transmission slot for each packet	
Does the LNS support advanced ADR mechanisms	
pplication Server Integration	
Does the LNS provide professionally supported payload drivers for LoRaWAN devices?	
Can custom payload drivers be added?	
Does the LNS provide Cloud Connectors? If so, which? Are they managed and supported by the sup	plier?
alue Added Services	
Does the solution provide LoRaWAN Roaming? Is the solution LoRaWAN BackEnd Interface based?	
Does the solution provide TDOA/RSSI Geolocation? Is the geolocation solution fully integrated?	
Does the solution provide FUOTA?	

Available upon request : david.royet@actility.com

Operational Excellence Ease of deployment What are the ways for Device provisioning? (batch, API) Is device provisioning through use of standard-based QR code supported? Can Gateway deployment be done via Zero-Touch Configuration Server? Network Analysis Does the solution provide a tool for detailed packet logging (incl. MAC commands)? Does the solution provide a tool to support network surveys (e.g. walk or drive tests)? Does the solution provide a tool to analyse the results of spectrum scans on the gateways? Network Troubleshooting Does the solution provide HW agnostic remote access to the gateway for advanced Troubleshooting? Does the solution provide Advanced alarm management? Deployment Architecture Deployment Options Which deployment options does the solution provide? Does the solution provide high availability architecture for on premise deployments? Is the solution Kubernetes compatible? Security Does LNS implement LoRaWAN security best practices (e.g. to mitigate replay attacks)? Does LNS support E2E payload encryption between device and AS? Does the solution support a standalone Join Server? Does JS use HSM to store device keys? How is GW-LNS interface secured? Does it support both IPSec and TLS options? How does the GW securely retrieve its certificate (PKI Management)? How is LNS-AS interface secured? How are Operating System and database security patches delivered? Does the Application provide: - Secure end-user access: multi-factor authentication or delegated authentication - Brute force mitigation techniques - Role and permission management: read-only vs. read/write - How is remote access to gateways or LNS/OSS secured? - Periodic security audits? Bounty program? Scalability How many devices and gateways can the solution support? How dense can the network scale (collision management)? What is the peak traffic rate (packets/sec) supported by the solution? Can it scale-up (vertically)?

Q&A

David Royet - Sales Director david.royet@actility.com

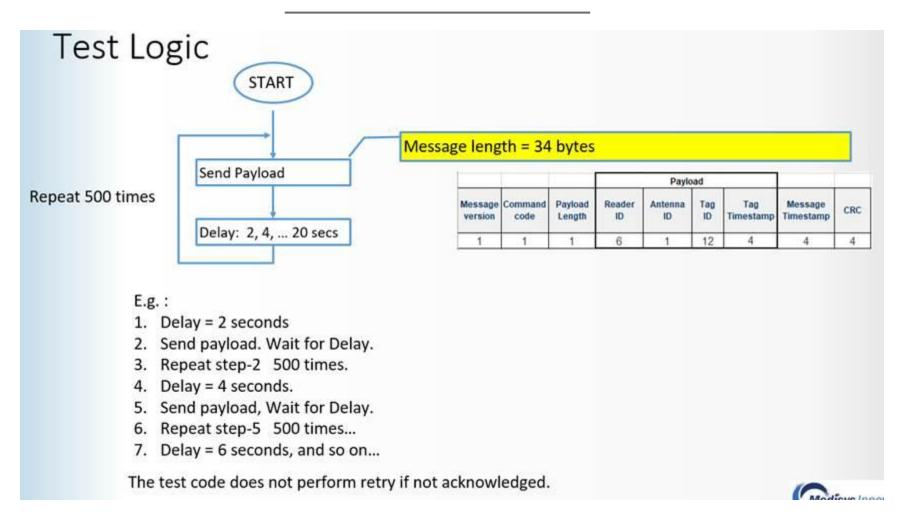
Ramez Soss - Product Manager

Lode Van Halewyck - Technical Consultant

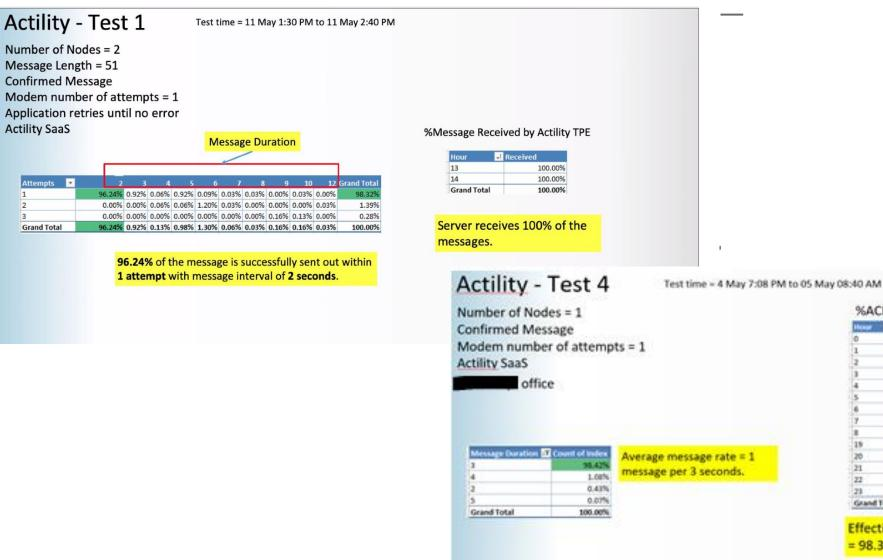


Copyright ©Actility - Confidential

Performance benchmark by Singaporean IIoT integrator (1/3)



Performance benchmark by Singaporean IIoT integrator (2/3)



Hoor -	ROOWTINES	RXWIN2	NOMER	Hour -	Received	Not Received
0	97.87%	0.00%	2.13%	0	58.82%	1.187
1	SE.ONN	0.00%	1.94%	1	36.87%	1.137
2	98.27N	0.19%	3.54%	2	99.04%	0.967
3	\$6.52%	0.47%	3.01%	3	36.42%	1.587
4	96.27%	0.00%	1.73%	4	99.08%	0.929
5	58.53N	0.29%	1.18%	3	99.12%	0.887
6	98.91%	0.00%	1.09%	4	23.64%	0.367
7	56.31%	0.00%	1.69%	7	36,54%	1.067
8	99.00%	0.00%	1.00%	8	99.00%	1.005
19	99.47%	0.11%	0.42%	19	99.79%	0.215
20	96.92%	0.00%	1.08%	20	99.46%	0.547
21	99.15%	8.00%	0.85%	21	29.15%	0.857
22	96.80%	0.00%	1.20%	22	99.00%	1.005
23	97.50%	0.12%	2.78%	23	16.34N	1.629
Grand Tota	98.36%	0.08%	1.56%	Grand Total	99.06%	0.947

%ACK Received by Node %Message Received by Actility TPF

Actility

1

2

Performance benchmark by Singaporean IIoT integrator (3/3)

Chirpstack - Test 2 Test time = 15 Apr 9:49 AM to 17 Apr 6:26 AM

Number of Nodes = 2 Confirmed Message Modem Retry = 1

Delay vs ACK (Node)

Delay 🔽	RXWIN1	RXWIN2	NOACK	Node receives 67.6
2	67.50%	0.90%	31.60%	
4	70.40%	0.50%	29.10%	acknowledgement.
6	70.80%	0.20%	29.00%	
8	64.90%	0.30%	34.80%	
10	67.20%	0.20%	32.60%	
12	65.90%	0.50%	33.60%	
14	65.50%	0.20%	34.30%	
16	68.20%	0.40%	31.40%	
18	65.70%	0.70%	33.60%	
20	64.50%	0.30%	35.20%	
Grand Tota	67.06%	0.42%	32.52%	

Delay 🔽	-	4	Message rate =
2	96.10%	3.70%	
4	98.30%	1.60%	1 Message per 5.0 seconds
6	96.30%	3.50%	
8	96.70%	3.30%	
10	97.00%	2.90%	
12	96.10%	3.80%	
14	96.80%	3.10%	
16	97.00%	2.90%	
18	96.80%	3.20%	
20	97.80%	2.20%	
Grand Total	96.89%	3.02%	Coj

% ACK Received (Node)

Hour 🛛	RXWIN1	RXWIN2	NOACK
0	64.53%	0.28%	35.20%
1	71.98%	0.29%	27.73%
2	61.42%	0.59%	37.98%
3	61.23%	0.31%	38.46%
4	70.87%	0.65%	28.48%
5	69.26%	0.00%	30.74%
6	67.59%	0.93%	31.48%
7	60.00%	0.74%	39.26%
8	56.06%	0.00%	43.94%
9	74.63%	0.98%	24.39%
10	68.09%	0.53%	31.37%
11	67.35%	0.96%	31.69%
12	71.74%	0.62%	27.64%
13	70.19%	0.17%	29.64%
14	66.93%	0.32%	32.74%
15	67.21%	0.32%	32.47%
16	64.52%	0.00%	35.48%
17	67.25%	0.39%	32.36%
18	65.19%	0.21%	34.60%
19	68.22%	0.22%	31.56%
20	67.63%	0.24%	32.13%
21	65.93%	0.49%	33.58%
22	63.59%	0.53%	35.88%
23	65.68%	0.54%	33.78%
Grand To	t 67.06%	0.42%	32.52%

% Message Received (Server)

d (Node)						
IN2	NOAC	< l	Hour 🔻	Receivd	Receivd	
28%	35.209		0	93.85%	6.15%	
29%	27.739	6	1	90.27%	9.73%	
59%	37.989	6	2	90.21%	9.79%	
31%	38.469	6	3	87.08%	12.92%	
65%	28.489	6	4	89.97%	10.03%	
00%	30.749	6	5	88.67%	11.33%	
93%	31.489	6	6	87.50%	12.50%	
74%	39.269	6	7	87.41%	12.59%	
00%	43.949	6	8	87.88%	12.12%	
98%	24.399	6	9	91.71%	8.29%	
53%	31.379	6	10	91.27%	8.73%	
96%	31.699	6	11	90.67%	9.33%	
62%	27.649	6	12	89.29%	10.71%	
17%	29.649	6	13	89.27%	10.73%	
32%	32.749	6	14	91.49%	8.51%	
32%	32.479	6	15	88.96%	11.04%	
00%	35.489	6	16	87.63%	12.37%	
39%	32.369	6	17	92.44%	7.56%	
21%	34.609	6	18	89.87%	10.13%	
22%	31.569	6	19	91.33%	8.67%	
24%	32.139	6	20	93.05%	6.95%	
49%	33.589	6	21	89.46%	10.54%	
53%	35.889	6	22	92.35%	7.65%	
54%	33.789	6	23	92.76%	7.24%	
42%	32.529	6	Grand To	90.34%	9.66%	
		~		00.00		
		Server r	eceives	90.34%	of the	
	messages.					

0